
508KL LED





Specification grade, suspended, high performance architectural luminaire. For use in indoor applications where an LED direct/indirect luminaire with maximum uplight as well as downlight is required.

FEATURES

- 8% Direct and 92% Indirect Light Distribution
- · Continuous Row Mounting
- Damp Location Rated
- CRI 90+ Standard; R9>50
- 5 Year, 50,000 Hour Fixture Warranty
- 3000K, 3500K, 4000K & 5000 Color Temperatures Available
- Available with PoE

APPLICATIONS	Offices, Lobbies, Retail Stores, Classrooms, Reception Areas & Corridors			
CONSTRUCTION	Durable Cold Rolled 20 Gauge Steel Body with Perforated Metal Slots	OPTICS	N/A	
WARRANTY	5 Year Limited Warranty (Covers Standard Components)	FINISH	Standard Powder-Coated White. Custom RAL Colors Available	

FIXTURE RATINGS & CERTIFICATIONS

Union Made ETL Listed

Made In The USA Damp Location Rated





DRIVERS & SENSORS


For Wiring Diagrams and Sensor Information Click Here



ELECTRICAL EXTRUSION

Integral Driver with 0-10V Dimming Standard. Several Driver Options Available

DIMENSIONS



LED SYSTEM INFORMATION

	Nominal System Watts	Nominal Delivered Lumens	Nominal Efficacy
Standard (LTG1)	15 W/ft	1,508 lm/ft	103 LPW
Low (LTG2)	10 W/ft	1,037 lm/ft	104 LPW
High (LTG3)	20 W/ft	1,733 lm/ft	96 LPW

Based on a 3500K luminaire using one driver. Custom outputs available; specify below.

ORDERING

1-FIXTURE ID

2 - LENGTH

4 - 4 ft **508KL LED**

8 - 8 ft X' - Specify Length for Continuous Row Mounting (Increments of 4 ft) 3 - COLOR TEMP

30 - 3000K/90 CRI

35 - 3500K/90 CRI

40 - 4000K/90 CRI

50 - 5000K/90 CRI

TW* - Tunable White

RGBW** - RGB + 3000K

*Must use DMX or TW10 Driver **Must use DMX Driver

4 - LED SYSTEM

LTG1 - Standard LTG2 - Low

LTG3 - High

LTGC - Custom Output

6 - DRIVER

DB - Standard Dimming (0-10V)

DB1% - 1% Dimming (0-10V) **DB.1%** - 0.1% Dimming (0-10V)

LTEA - Lutron 2-wire 1% Dimming (120V only)

LDE1 - Lutron Digital EcoSystem

LDE5 - 5 Series EcoSystem; 5% Dimming

PoE - Power over Ethernet. Consult Factory for Compatibility

DMX - For Color Tuning and RGBW (Remote)

TW10 - Dual Channel, 0-10V For Color Tuning (CCT and Intensity Control)

7-FINISH

W - White (Standard) CC* - Custom Color (provide RAL#)

*White cord and canopy provided. Must specify for other requests.

8 - MOUNTING

AC - Air Craft Cable (50")

9 - CIRCUIT (Optional)

EM 120V - Emergency Pack EM 277V - Emergency Pack

10 - OTHER OPTIONS

5 - VOLTAGE

UNV - Universal

(120/277V)

SE - Spade End Caps

BN - Bullnose End Caps

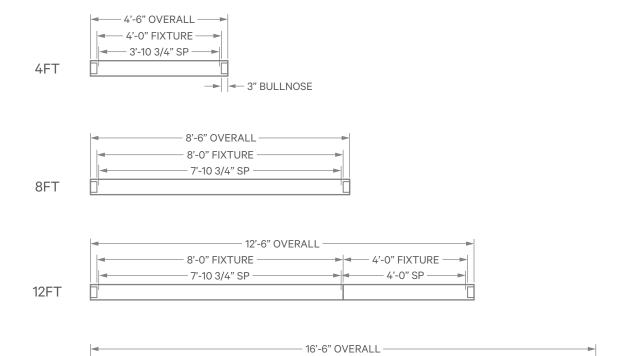
December 2018

508KL LED



DIMENSIONS

16FT



8'-0" FIXTURE

7'-10 3/4" SP

8'-0" FIXTURE

8'-0" SP