


DATE PROJECT FIRM TYPE



Linear luminaire with all uplight. For use in indoor applications where an LED luminaire providing continuous light is required. Suspended or wall mount installation.

#### **FEATURES**

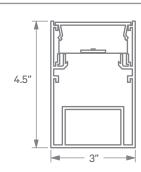
- Available In Custom Lengths & Long Runs To 1/16" Accuracy
- Corners & Patterns Available (See Page 2)
- Damp Location Rated
- CRI 90+ Standard
- 5 Year, 50,000 Hour Fixture Warranty
- 2700K, 3000K, 3500K, 4000K & 5000K Color Temperatures Available
- Enlighted/Wattstopper Sensors Available

APPLICATIONS	Offices, Lobbies, Retail Stores, Classrooms, Reception Areas & Corridors							
CONSTRUCTION	Extruded Alumir Steel Gear Tray	ОРТІС		Cast High Transmission Satin Acrylic Lens. Additional Optics Available				
WARRANTY	5 Year Limited Warranty (Covers Standard Components)		FINISH	S	Standard Powder-Coated White. Custom RAL Colors Available			
FIXTURE RATINGS & CERTIFICATIONS	Union Made ETL Listed	Made In The USA Damp Location Rated	c Cly	s c	A24			

**ELECTRICAL** 

Integral Driver With 0-10V 10% Dimming Standard. Several Driver Options Available. See Below For Lutron Dimming Information

# EXTRUSION DIMENSIONS



## LED SYSTEM INFORMATION

	Nominal System Watts	Nominal Delivered Lumens	Nominal Efficacy
Standard (LTG1)	7.25 W/ft	650 Lm/ft	90 Lm/W
Low (LTG2)	5 W/ft	485 Lm/ft	93 Lm/W
High (LTG3)	10 W/ft	885 Lm/ft	89 Lm/W

Based on a 3500K luminaire using one driver. Please consult factory for custom lumen outputs & wattage.

ORDERING 1	2	3 4	5 6	7	8	9	10	11
1 - FIXTURE ID	2 - LENGTH	3 - COLOR TEMP	4 - LED SYSTEM	5 - VOLTAGE		6 - DRIVER (Rem	note)	
KLS3 LED UP	2 - 2 ft 4 - 4 ft 8 - 8 ft x'-x" - Custom (specify length) **Patterns available consult factory	27 - 2700K/90 CRI 30 - 3000K/90 CRI 35 - 3500K/90 CRI 40 - 4000K/90 CRI 50 - 5000K/90 CRI TW* - Tunable White RGBW* - RGB + 3000K *Must use DMX Driver (Remote)	LTG1 - Standard LTG2 - Low LTG3 - High C - Custom Output (ie-C550Lm/ft)	UNV - Universal (120/277\		DB - Standard 10% Dimming (0-10V) DB1% - 1% Dimming (0-10V) DB.01%01% Dimming (0-10V) LTEA - Lutron 2-wire 1% Dimming L3DA - Lutron 3-wire 1% Dimming LDE1 - Lutron Digital EcoSystem LDE5 - 5 Series EcoSystem; 5% Dimming DMX - For Color Tuning and RGBW (Remote mounted)		
7 - FINISH	8 - MOUNTING	9 - OPTICS	10 - CC	NTROL (Optional)	11	11 - CIRCUIT (Optional)		
W - White (Standard) BLK - Black CC - Custom Color (provide RAL#)	AC - Aircraft Cable WM - Wall Mount	SD - Standard Diffus BW - Batwing Optic ASYM - Asymmetric	Er c Optic WIS - In	EIS - Integral Sensor by Enlighted WIS - Integral Sensor by Wattstopper		EM 120V - Emergency Pack EM 277V - Emergency Pack		

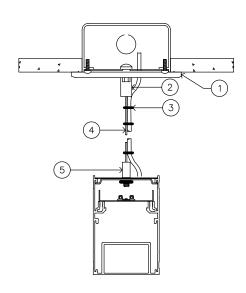
**December 2018** 



DATE **PROJECT** FIRM TYPE

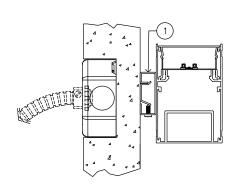
#### MOUNTING OPTIONS

AC - Air Craft Cable (50")



- 1 5" Round Canopy (Standard White Finish)
- 2 Canopy Retainer
- 3 SJT Cord (Standard White)
- 4 Air Craft Cable
- 5 Gripper
- 6 Hanging Bracket


#### WM - Wall Mount



1 - 0.75" Wall Mount Bracket

#### **CORNERS & PATTERNS**

Available with illuminated corners, angles, and custom patterns. Must consult factory for custom corners, patterns and elevations.





Custom Angles



Custom Patterns



Custom Elevations

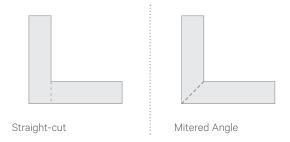
**December 2018** 





DATE PROJECT FIRM TYPE

### **LENS CUT OPTIONS**



NOTE: Straight-Cut is standard configuration, Mitered Angle is optional and must be specified.

December 2018