



KRD LED 2FT

Round architectural luminaire with 2ft diameter. For use in indoor applications where an LED luminaire is required; great for lobbies and corridors. Suitable for tee-grid and drywall installation.

PROJECT:	
TYPE:	
NOTES:	





Features

- · Glare-free lighting
- · Available in custom lengths and long runs
- · Corners and Patterns Available
- · Damp Location Rated
- CRI Value: 80+; available in 90+
- 5 year, 50,000 hour lamp life Warranty
- 2700k, 3000k, 3500k, 4000k, and 5000k color temperatures available

Applications

- Offices
- Lobbies
- · Retail Stores
- Classrooms
- Reception Areas
- Corridors

LED System Information

	Nominal System Watts	Nominal Delivered Lumens	Nominal Efficacy
Standard (LTG1)	37W	3,125Lm	84Lm/W
Low (LTG2)	33W	2,810Lm	85Lm/W
High (LTG3)	42W	3,500Lm	83Lm/W

<u>Please Note:</u> Standard CRI is 80+, must specify for requests over 90. Outputs reflected in chart based on 4000K color temperature. For custom LED package requests consult factory; wattages vary based on specified output. Additional photometric information available.

Details

Construction: Heavy gauge, cold rolled steel housing. Spun steel trim.

Optics: .125" thick concave opal lens.

Electrical: Integral driver with dimming. Several driver options available. See below for Lutron Dimming information:

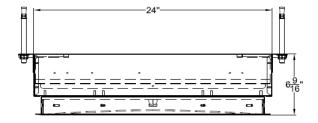
LTEA=2-wire forward phase; Hi-lume 1% Dimming, only available for 120V.

L3DA=3-wire EcoSystem; Hi-lume 1% Dimming LDE1=Digital EcoSystem; Hi-lume 1% Dimming, 'soft-on fade-to-black' (Required for Daylighting) LDE5=5 Series EcoSystem; 5% Dimming.

Warranty: 5 year limited warranty; covers standard components.

Approvals: Union made, ETL listed, and manufactured in the US. Rated for Damp Location.

Extrusion Dimensions



Ordering Information

KRD LED Series

Size 2FT

LED System LTG1- Standard LTG2- Low LTG3- High

C- Custom Output

(ie-C3500Lm)

2700K 3000K 3500K 4000K 5000K

Color Temp

Voltage 120 277 UNV

Mounting T- 9/16" Tee Grid SR- Sheetrock

Driver

DB- Standard 10% Dimming (0-10V)
DB1%-1% Dimming (0-10V)
DB0.1%-0.1% Dimming (0-10V)
LTEA*-Lutron 2-wire 1% Dimming
L3DA*-Lutron 3-wire 1% Dimming
LDE1*-Lutron Digital EcoSystem
LDE5*-5 Series EcoSystem; 5%
Dimming

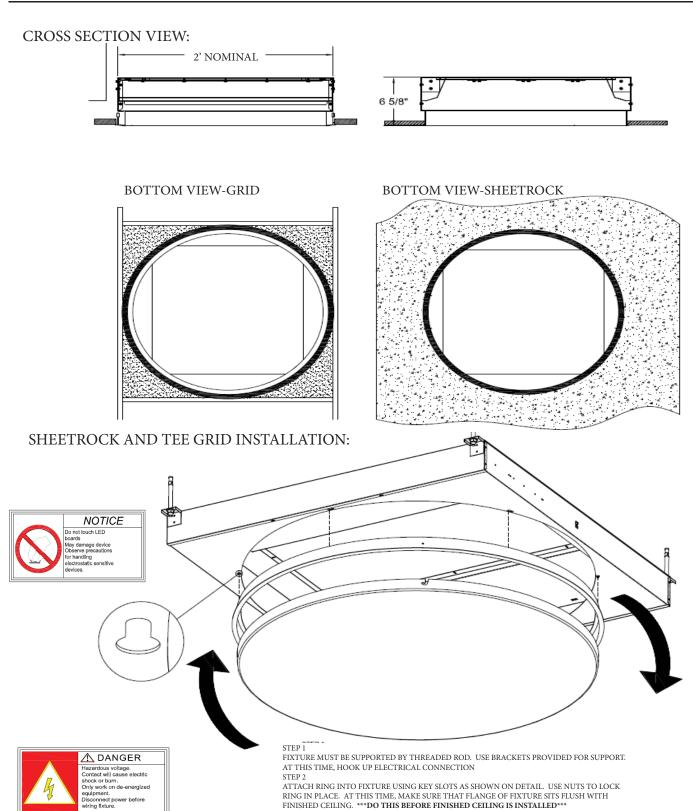
*Refer to 'Electrical' Information Above

Options

EM-Emergency Pack WH-Whips EIS- Integral Sensor by Enlighted WIS- Integral Sensor by Wattstopper 90CRI- CRI of 90+

Ordering Example: KRD LED-2FT-LTG1-4000K-UNV-NT-LTEA-EM

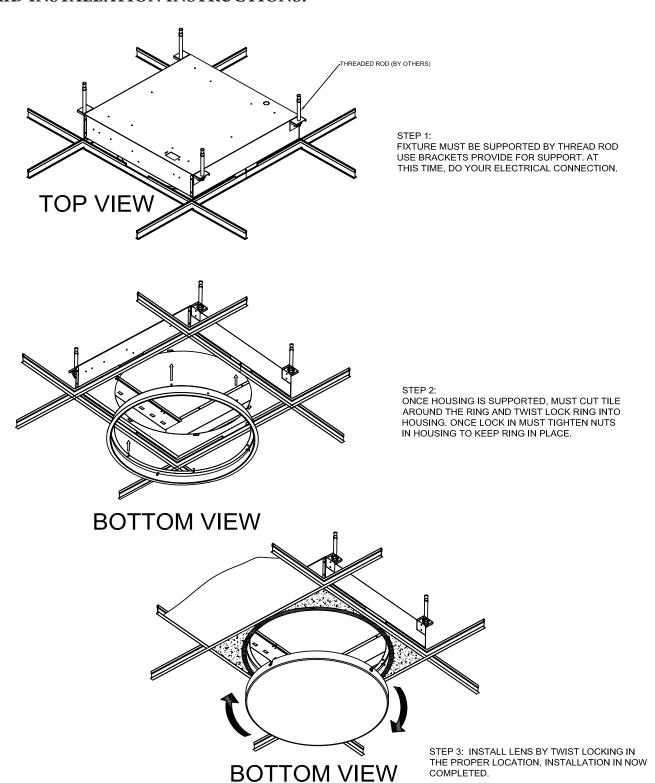
December 2018



TWIST LOCK LENS INTO PLACE



GRID INSTALLATION INSTRUCTIONS:



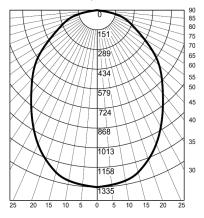
December 2018



Photometrics

KRD LED 2FT LTG1 3500K

DELIVERED LUMENS: 3,031Lm TOTAL WATTS: 37W EFFICACY: 82 Lumens/Watt



ZONAL LUMEN SUMMARY

Zone	Lumens	%Lamp	%Fix
0- 30	948	24.8	31.3
0-40	1506	39.5	49.7
0- 60	2478	65.0	81.8
0- 90	3031	79.4	100.0
90-120	0	0.0	0.0
90-150	0	0.0	0.0
90-180	0	0.0	0.0
0-180	3031	79.4	100.0

CANDELA DISTRIBUTION

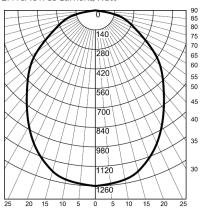
	0.0	22.5	45.0	67.5	90.0
0.0	1254.99	1254.99	1254.99	1254.99	1254.99
5.0	1225.97	1244.31	1249.14	1240.92	1260.49
10.0	1225.21	1228.14	1227.12	1227.80	1228.29
15.0	1186.81	1191.38	1188.68	1190.19	1189.48
20.0	1126.47	1133.13	1131.70	1133.73	1137.50
25.0	1072.50	1068.98	1067.21	1067.19	1066.27
30.0	989.32	993.96	988.36	987.35	988.93
35.0	899.26	895.14	895.81	894.22	898.38
40.0	800.86	799.50	797.87	795.68	797.57
45.0	695.10	694.81	694.03	693.69	697.00
50.0	594.86	592.01	589.68	587.24	586.07
55.0	493.94	493.40	491.10	489.59	490.05
60.0	398.99	399.38	397.90	395.55	396.06
65.0	312.99	313.60	313.73	311.95	311.47
70.0	236.57	234.73	235.94	234.57	232.71
75.0	167.58	167.01	166.65	166.10	166.00
80.0	112.54	113.04	111.32	112.48	112.24
85.0	56.61	57.54	56.69	57.48	56.88
90.0	7 36	7 72	7 84	7 56	8 25

CONE OF LIGHT

Mouting	Light	Beam
Height	Level	Diameter
6ft	3 <mark>5</mark> fc	10ft
8ft	20fc	14ft
10ft	13fc	17ft
		\
12ft /	9fc	21ft
15ft	Cfo	26ft
ISIT	6fc	2011
20t	3fc	35ft
2 5ft	2fc	44ft

KRD LED 2FT LTG2 3500K

DELIVERED LUMENS: 2,730Lm TOTAL WATTS: 33W EFFICACY: 83 Lumens/Watt



ZONAL LUMEN SUMMARY

Zone	Lumens	%Lamp	%Fixt
0- 30	853	24.9	31.3
0-40	1355	39.5	49.7
0- 60	2229	65.0	81.8
0- 90	2727	79.4	100.0
90-120	0	0.0	0.0
90-150	0	0.0	0.0
90-180	0	0.0	0.0
0-180	2727	79.4	100.0

CANDELA DISTRIBUTION

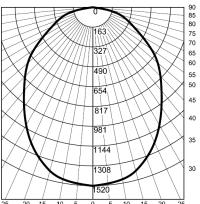
	0.0	22.5	45.0	67.5	90.0
0.	0 1148.07	1148.07	1148.07	1148.07	1148.07
5.	0 1123.36	1127.18	1125.58	1118.19	1123.00
10.	0 1096.52	1102.70	1104.44	1106.40	1107.67
15.	0 1072.44	1067.21	1070.98	1072.53	1068.74
20.	0 1017.17	1018.04	1017.95	1020.44	1019.07
25.	0 963.89	962.32	962.72	961.97	958.08
30.	0 894.23	893.69	890.95	885.80	890.44
35.	0 806.45	807.88	801.31	805.62	801.70
40.	0 716.93	716.31	717.69	717.14	718.81
45.	0 625.23	626.70	623.83	622.59	621.75
50.	0 533.89	534.34	530.29	526.78	528.73
55.	0 444.77	444.58	441.21	442.15	439.54
60.	0 357.78	359.56	358.62	354.91	356.00
65.	0 282.78	281.78	281.25	280.81	279.78
70.	0 209.38	212.70	210.17	210.17	209.97
75.	0 152.05	151.08	149.69	149.63	149.33
80.	0 101.89	101.55	100.89	100.43	100.77
85.	0 51.19	51.62	51.48	51.18	51.81
90.	0 6.79	6.53	6.96	6.65	7.46

CONE OF LIGHT

Mouting	Light	Beam
Height	Level	Diameter
6ft	3 <mark>2</mark> fc	13ft
8ft	18fc	17ft
10ft	11fc	22ft
12ft	8fc	26ft
		1
15ft	5fc	33ft
20ft	3fc	43ft
25ft	2fc	54ft

KRD LED 2FT LTG3 3500K

DELIVERED LUMENS: 3,420Lm TOTAL WATTS: 42W EFFICACY: 81 Lumens/Watt



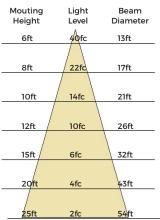
ZONAL LUMEN SUMMARY

Zone	Lumens	%Lamp	%Fixt	
0- 30	1071	24.8	31.3	
0-40	1701	39.5	49.7	
0- 60	2800	64.9	81.7	
0- 90	3425	79.4	100.0	
90-120	0	0.0	0.0	
90-150	0	0.0	0.0	
90-180	0	0.0	0.0	
0-180	3425	79.4	100.0	

CANDELA DISTRIBUTION

	0.0	22.5	45.0	67.5	90.0
0.0	1428.48	1428.48	1428.48	1428.48	1428.48
5.0	1414.52	1398.79	1395.90	1409.44	1420.87
10.0	1376.60	1385.63	1380.76	1383.17	1385.10
15.0	1345.14	1348.56	1345.31	1340.80	1360.53
20.0	1275.24	1279.35	1277.85	1275.76	1282.43
25.0	1211.23	1207.18	1207.83	1204.87	1212.65
30.0	1119.53	1123.45	1117.89	1117.16	1114.39
35.0	1017.16	1010.34	1009.48	1013.47	1008.48
40.0	902.86	901.77	900.19	902.48	897.76
45.0	787.97	785.36	782.06	781.70	782.62
50.0	669.55	666.58	664.99	663.68	662.37
55.0	557.38	559.86	557.11	554.03	554.10
60.0	452.80	451.53	449.58	449.62	447.69
65.0	357.54	353.35	354.76	352.47	352.73
70.0	265.55	267.19	265.14	264.31	264.72
75.0	189.24	189.10	188.84	187.98	189.67
80.0	127.47	126.73	126.05	126.00	126.84
85.0	65.86	64.73	64.67	64.39	65.38
00 0	0 50	0 20	0 07	0 20	0.71

CONE OF LIGHT



December 2018

www.speckaylighting.com | 646.837.9000 | quotes@kaylighting.com